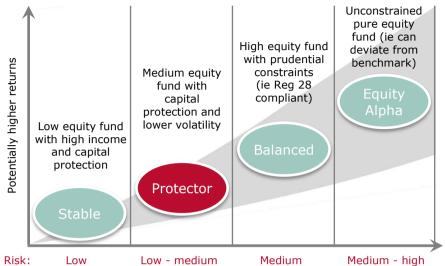
Kagiso Protector Fund November 2016

Date of issue: 13 December 2016

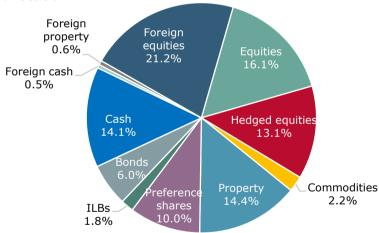


Risk profile



This fund is Regulation 28 compliant and can invest in a variety of domestic and international asset classes (such as equities, listed property, conventional bonds, inflation-linked bonds and cash). It is positioned in our team's best investment ideas - which emanate from our bottom-up research process - and is actively managed to reduce volatility and downside risk. Derivative strategies are employed.

Asset allocation



Top 10 holdings

Zambezi Platinum Pref	5.2%	Hammerson	2.3%
Equites Property Fund	3.5%	Delta Property Fund	2.3%
Old Mutual	3.0%	Gocompare.com	2.2%
Master Drilling	2.4%	AECI	2.2%
Hospitality Property Fund B	2.4%	Northam Platinum	2.1%
		Total	27.6%

- TER (total expense ratio) = % of average NAV of portfolio incurred as charges, levies and fees in the management of the portfolio for the rolling three-year period to 30 September 2016. A higher TER does not necessarily imply a poor return, nor does a low TER imply a good return. The current TER may not necessarily be an accurate indicationn of future TERs.
- Transaction costs (TC) are unavoidable costs incurred in administering the financial products offered by Kagiso Collective Investments and impact financial product returns. It should not be considered in isolation as returns may be impacted by many other factors over time including market returns, the type of financial product, the investment decisions of the investment manager and the TER. This is also calculated on the rolling three-year period to 30 September 2016.



Portfolio Manager Justin Floor

Fund objective

To provide steady capital growth and returns that are better than equity market returns on a risk-adjusted basis over the medium to longer term.

This fund is suitable for

investors looking for exposure to the long-term inflation-beating characteristics of equities, with reduced downside exposure and volatility and a strong focus on capital preservation.

Invest with us

Contact your financial adviser or

Visit our website

www.kagisoam.com

Call Client Service

0800 854 417

Email

clientservice@kagisoam.com

Fax

088 021 671 3112

Fees and charges

(excl VAT)

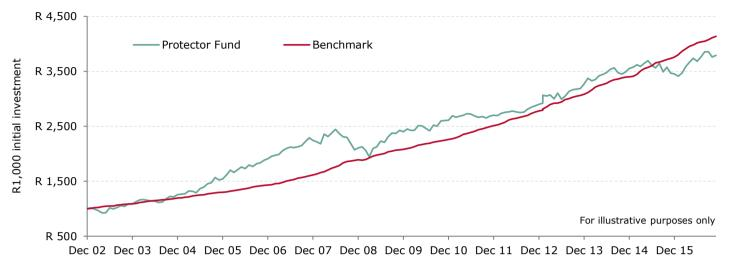
()			
Initial fee		0.00%	
Financial advisor fee	max	3.00%	
Ongoing advice fee	max	1.00%	ра
Management fee		1 25%	na

 $\begin{array}{ll} {\sf TER^1} & 1.83\% \\ {\sf TC^2} & 0.37\% \end{array}$

Kagiso Protector Fund November 2016



Performance¹



Annualised performance	Fund	Benchmark	Outperformance	Highest#	Lowest#	Risk statistics	Fund	Benchmark
1 year	9.3%	11.5%	-2.2%	3.4%	-2.4%	Annualised deviation	8.6%	1.6%
3 years	5.9%	10.7%	-4.8%	3.4%	-4.2%	Sharpe ratio	0.3	N/A
5 years	7.0%	10.6%	-3.6%	4.8%	-4.2%	Maximum gain*	21.3%	27.0%
10 years	7.1%	11.3%	-4.2%	7.9%	-5.3%	Maximum drawdown*	-20.4%	-0.9%
Since inception	10.0%	10.7%	-0.7%	9.5%	-5.3%	% positive months	64.3%	86.3%

[#]Highest and lowest monthly fund performance during specified period

Fund size R76.51 million NAV 2,654.47 cpu Benchmark CPI + 5%

ASISA category South African - Multi Asset - Medium Equity

Launch date 11 December 2002

Income distributions

30 June 2016 36.39 cpu 31 December 2015 24.87 cpu

Investment minimum

Lump sum R5,000 Debit order R500 pm

Truste∈ Melinda Mostert

Head: Standard Bank Trustee Services melinda.mostert@standardbank.co.za

Portfolio Manager

Justin Floor, BBusSc, Mphil, CFA, FASSA - jfloor@kagisoam.com Justin holds a BBusBc (Hons) in Actuarial Science, Mathematical Statistics and Finance as well as an MPhil in Mathematics of Finance. He is a qualified actuary. Prior to joining us, Justin was employed as an Actuarial Specialist at Old Mutual.

Fund registration no (ISIN)

ZAE000150850

Pricing: All funds are valued and priced at 15:00 each business day and at 17:00 on the last business day of the month. Forward pricing is used. The deadline for receiving instructions is 14:00 each business day to ensure same day value. Prices are published daily on our website and in selected major newspapers.

The Kagiso unit trust fund range is offered by Kagiso Collective Investments Limited (RF) (Kagiso), registration number 2010/009289/06. Kagiso is a subsidiary of Kagiso Asset Management (Pty) Limited [a licensed financial services provider (FSP No. 784)], the investment manager of the unit trust funds. Kagiso is a member of the Association for Savings and Investment SA (ASISA) and is a registered management company in terms of the Collective Investment Schemes Control Act, No 45 of 2002.

Unit trusts are generally medium to long-term investments. The value of units will fluctuate and past performance should not be used as a guide for future performance. Kagiso does not provide any guarantee either with respect to the capital or the return of the portfolio(s). Foreign securities may be included in the portfolio(s) and may result in potential constraints on liquidity and the repatriation of funds. In addition, macroeconomic, political, foreign exchange, tax and settlement risks may apply. However, our robust investment process takes these factors into account. Unit trusts are traded at ruling prices and can engage in scrip lending and borrowing. Exchange rate movements, where applicable, may affect the value of underlying investments. Different classes of units may apply and are subject to different fees and charges. A schedule of the maximum fees, charges and commissions is available upon request. Commission and incentives may be paid, and if so, would be included in the overall costs. Kagiso has the right to close the portfolio to new investors in order to manage it more effectively in accordance with its mandate.

 $[\]ensuremath{^{*}}$ Consecutive months of change in the same direction

¹ Performance is quoted from Morningstar as at month-end for a lump sum investment using Class A Net Asset Value (NAV) prices with income distributions reinvested (income is reinvested on the reinvestment date). NAV refers to the value of the fund's assets less the value of its liabilities, divided by the number of units in issue. Performance figures are quoted after the deduction of all costs incurred within the fund. Individual investor performance may differ as a result of initial fees, the actual investment date, the date of reinvestment and dividend withholding tax. All performances are annualised (ie the average annual return over the given time period).